

YUKON ADVANCED OPTICS WORLDWIDE DESIGNED:

STREAM VISION APPLICATION IS A FREE PROPRIETARY SOFTWARE BY

3. To update 1. To stream live 2. To control 4. To stream live firmware of video from optical image from selected functions of your optical your optical optical device to device to youtube your mobile device using your channel. device. device. mobile device.

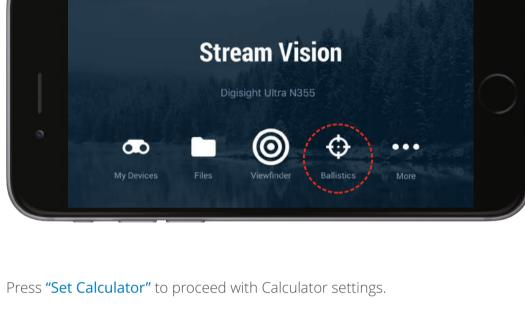
The Ballistic Calculator allows you to determine exact ballistics for accurate shooting.

Ballistic Calculator

Set your parameters for the bullets and cartridges, set current weather conditions to hit the target even at a long range. You can use the Ballistic Calculator for any type of riflescope.

Press icon "Ballistics" to go to the Ballistic Calculator.

STEP 1.



Ballistics

≺ Ballistics

〈 Ballistics

Sights height

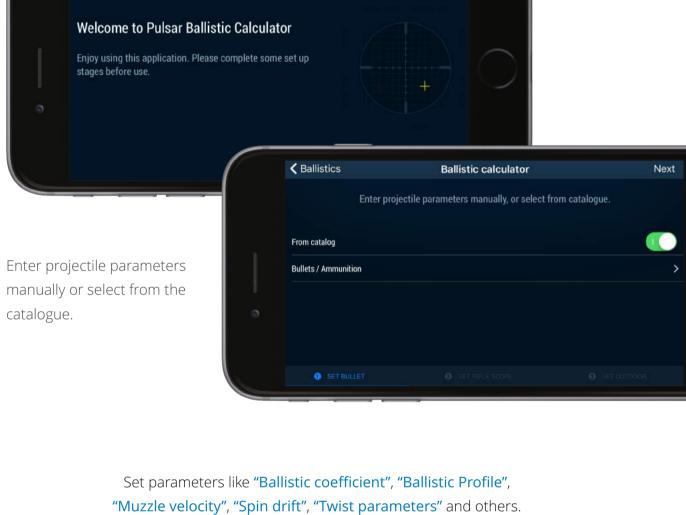
Zero Range

≺ Ballistics

Temperature

Pressure

parameters calculated.



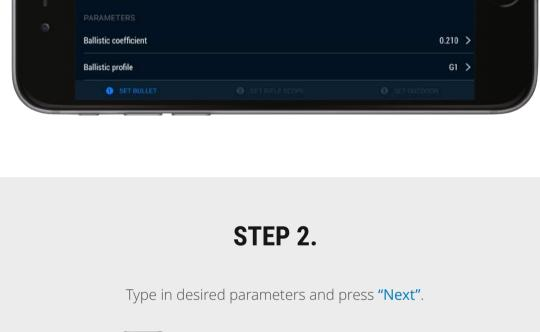
Set Calculator

From catalog **Bullets / Ammunition** Norma, Hornady V-Max 29 gr, .204 Ruger, 40.0 >

Press "Next" to proceed with preset settings.

Ballistic calculator

Enter projectile parameters manually, or select from catalogue.



Ballistic calculator

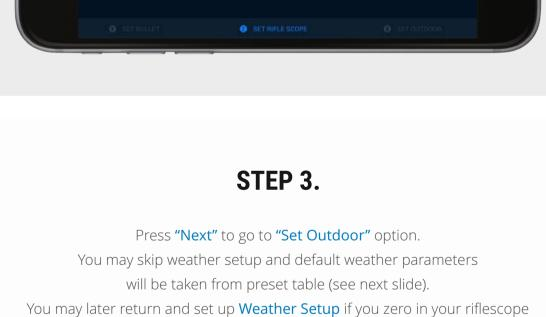
Enter your rifle scope settings

Next

Next

29.92 inHg >

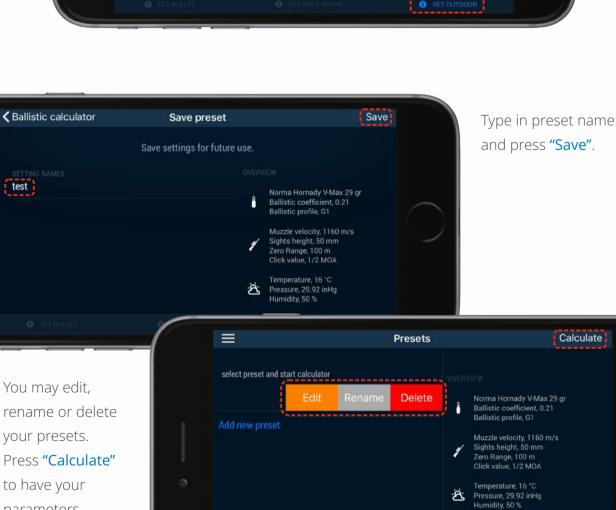
Click value



in different weather conditions.

Ballistic calculator

Enter weather at time of zeroing. You may skip this.



Set parameters as follows: "Distance" (distance to object) "Angle" (target elevation), "Wind speed", "Wind direction" (0 - front wind, 90 - right wind, 180 - back wind; 270 - left wind). Tap zeroing values below the reticle to change the unit of measurement (MOA/mil/clicks etc.).



400

Software is subject to change without prior notice.

Presets

100 m